

Client: Project: Type: Quantity:

### CONSTRUCTION

Low profile single piece die-cast aluminum housing, thermally separated electronic and LED heat sink design, maximizes heat dissipation and life expectancy of the luminaire.

IP66 rated protection against dust and water.

Suitable for interior/exterior, wet, high pressure hosedown applications.

### **OPTICS**

Frosted scattering diffuser, cuts off glare by 98%, emits soft and direct illumination. Diffuser secured on body protects LED against solid and liquid impact, symmetric LED board layout offers maximum uniformity illumination.

### **ELECTRICAL**

70+ CRI Samsung LED.

-40°C up to 55°C (-40°F up to 131°F) maximum operating temperature. Long-life 54,000 hr LED at L70.

Driver operates at 120-277V input, 0-10V dimmable driver, down to 10%. 50/60Hz, <20% THD, 0.9 power factor.

Optional 347/480V input.

Optional dimming sensor for occupancy and ambient light level detection.

### **SENSORS (OPTIONAL)**

SENSOR-BLE-619 Integral PIR ALS Control bluetooth/on/off/dimming/ photosensing.

SENSOR-823 integral PIR on/off/dimming/photosensing.

SENSOR-820 integral PIR on/off/dimming/photosensing.

CONTROL-LVFA AVI-ON Bluetooth Mesh Controller.

### MOUNTING

Pendant mount 3/4" conduit entry on top of fixture with snap hook. Optional Yoke mount bracket.

### STANDARD FINISH

Corrosion resistant semi-gloss White finish.

### CERTIFICATION

Meets Buy America Act requirements.

IP66 Wet location label standard.

All luminaires are built to UL1598 standards and bear appropriate cULus labels. For Emergency application, equipment with UL924 certified battery packs.

DLC® Standard (DesignLights Consortium Qualified).

## WARRANTY

5 year warranty, see Limited Warranty for additional information.



100W





100W w/Yoke Bracket & Sensor

100W w/Sensor

### SHIPPING DATA

Product Measurement Weight HB2-100 14"L x 14"W x 5"H 6 lb



















ORDER INFORMATION EXAMPLE: HB2 100 50 C WH UD

Fixture Series Power & LM CCT Lens Finish Input

HB2 100 WH

Mounting Accessories

Options

A SERIES

HB2 LED SLIM Wet Location Bay Light

B POWER & LM

 Code
 Power
 LM

 100
 100W
 14000lm

C CCT

**40** 4000K **50** 5000K

D LENS

C Clear lens F Frosted lens

FINISH

WH Semi-gloss White

F INPUT

**UD** 110-277V, 0-10V Dimmable **HD** 347 / 480V, 0-10V Dimmable

G MOUNTING

MOUNT-HB-HOOK Hook Mount
MOUNT-HB2-YM Yoke Mount

H ACCESSORIES/OPTIONS

AIA Assembled in America, compliant with BAA (COTS)

REMOTE-RC100 Handheld Remote Commissioning Tool for SENSOR-823, 820 Series
SENSOR-823-L3 / L4\* Integral PIR on/off/dimming/photosensing / L3: up to 40FT, L4: up to 8FT

SENSOR-820\* Integral PIR on/off/dimming /photosensing

SENSOR-BLE-619-L3 / L4\* Integral PIR Bluetooth Daylight Sensor (ALS Control Mobile App) / L3: up to 40FT, L4: up to 8FT

CONTROL-LVFA\* AVI-ON Bluetooth Mesh Control System

EMB-25W\*\* External 25W Vertical-Hang Emergency Battery

EMB-40W\*\* External 40W Vertical-Hang Emergency Battery

**EMB-40W-550\*\*** 480V Input 550V DC Output 40W Emergency Battery for Highbay

**-CORD** 18-3 300V 6 Foot Cord

**-PLUG** 18-3 300V 6 Foot Cord and 3 Prong Plug

TWIST-LOCK Specify Plug Type: L515P / L715P / HBL5929 / L8-20P

\*see page 6 for sensor spec

<sup>\*\*</sup>see page 7 for emb spec

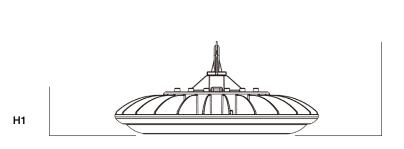


# **DIMENSIONS**

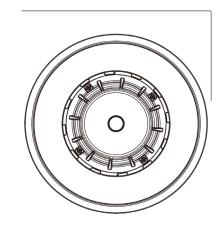
Model H1 H2 W

HB2-100 3.97" (101mm) 7.08" (180mm) Ø 13.03" (331mm)

ø W



H2



## PERFORMANCE DATA

SYSTEM WATTS	ССТ	VOLTAGE	LUMEN	LPW	QTY ON PALLET
100W	4000K	120-277V	14300	143	90
10000	5000K	120-277V	14600	146	90



## **DLC CODE**

Part Number	DLC Product ID	DLC Class
HB2 100 40 X XX UD	P7B10DWX OEM Part# MHB0297W27V40K[D,B,W][Blank,M][Blank,B][Blank,0-9,A-Z,a-z]	Standard
HB2 100 50 X XX UD	PZFKH4WU OEM Part# MHB0297W27V50K[D,B,W][Blank,M][Blank,B][Blank,0-9,A-Z,a-z]	Standard



#### **SENSOR SPEC** Model Input **Function** Programmable Type Mounting Coverage **L3** - 40FT 30FT radius SENSOR-823 PIR **L4** - 8FT 24FT radius Universal On/Off/Dimming REMOTE-RC100 On/Off/Dimming 100 ~ 480V SENSOR-820 PIR up to 40FT 30FT radius Daylight Harvesting REMOTE-RC100 Bluetooth Mesh ALS Control SENSOR-BLE-619 **L3** - 40FT 30FT radius On/Off Bluetooth **L4** - 8FT 24FT radius PIR 12V DC Daylight (see page 8 for detail) Mobile App Bluetooth Mesh AVI-ON CONTROL-LVFA Fixture On/Off/Dimming Bluetooth (see page 7 for detail) Controller 12V DC Scheduling Mobile App









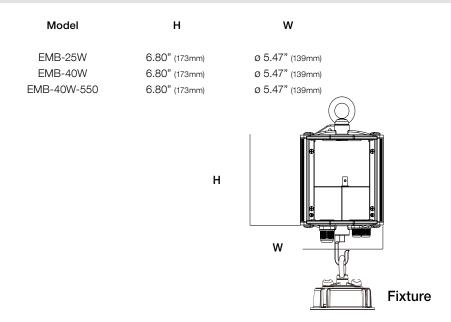
SENSOR-823 SENSOR-820

SENSOR-BLE-619

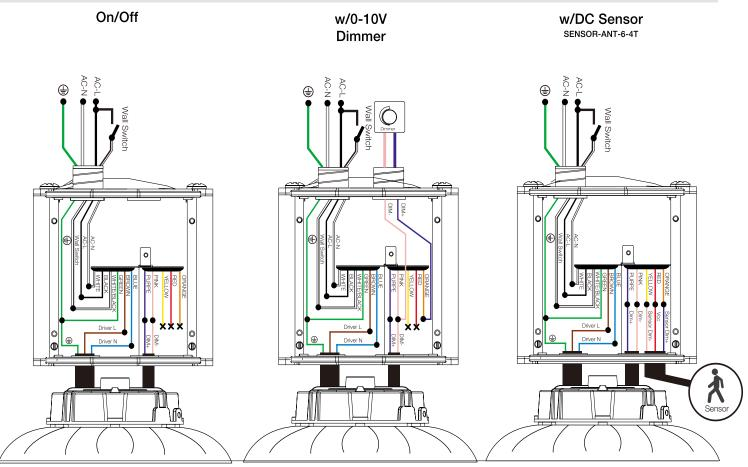
CONTROL-LVFA



## **EMERGENCY BATTERY**



## **EMERGENCY BATTERY DIAGRAM**





### **CONTROL-LVFA SPEC**




Quick and easy validation of wiring and network

## Direct Connect™ Sensor Port

Simple and cost-effective addition to Avi-on sensors

## **Terminal Blocks & Mounting Tabs**

Faster, easier and lower cost installation eliminating connectors



**Internal Antenna** 

Improved performance and eliminates risk of accidentally cutting a hanging wire

### **SPECIFICATIONS**

INPUT VOLTAGE: 12-24VDC

CURRENT: 15mA without a Sensor 19mA with a DC PIR Sensor

48mA with a DC Microwave Sensor

**0-10V DIMMING:** 12-24VDC

**SIZE:** 2.30in x 1.43in x 0.75in

(58.2mm x 36.4mm x 19mm)

MOUNTING: Removable mounting tabs

**WEIGHT:** 0.45 oz (16g)

**OPERATING TEMP:** -22°F to +158°F (-30°C to + 70°C)

RADIO FREQUENCY: 2.4GHz

WIRELESS STANDARD: BLE 4.2 with Mesh
POINT TO POINT RANGE\*: 80ft with obstructions
350ft unobstructed

SECURITY: AES 128-bit encryption for device to device

communication

AES 256-bit encryption for device to cloud

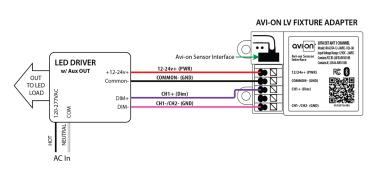
communication

**WARRANTY:** 5 years; 10 years optional **REGULATORY:** 5 CC: 2AFZI-AVI1010 B

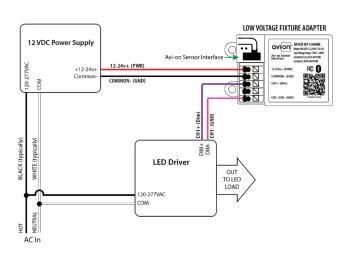
IC: 20544-AVI1010 B BQB: D031801, DID: 86303

BQB: D031801, DID: 86303 UL 916, 2043 (Plenum Rated)

### WIRING DIAGRAM



Fixture adapter powered by LED driver auxiliary output



Fixture adapter connected to LED driver and using power supply

 $<sup>^{*}</sup>$ When communicating through the mesh, range is essentially unlimited (5000ft+)



### SENSOR-BLE-619 BLUETOOTH PIR SENSOR

Client: Project: Type: Quantity:

### **FEATURE**

- Installation: Factory Install Sensor integral to fixture, lens external
- Commissioning: Wirelessly through ALS Control Mobile App (iOS / Android)
- Certification: DLC 5.1 Networked Lighting Control System
- Control: Hold time, High-Low setting, continuous Bi-level dimming, manual/auto on/off
- Sensor: Motion (Occupancy/Vacancy/Manual) and Daylight
- Zone Control: Zoning and Grouping control, Scheduling



### **SPECIFICATIONS**

**SENSOR TYPE:** Passive Infrared Sensor (PIR)

WIRELESS STANDARDS: Bluetooth SIG Mesh
INPUT VOLTAGE: 12-24VDC, >50mA

CONTROL OUTPUT: 0-10V

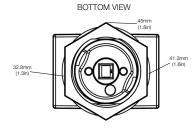
**OPERATING TEMP:** -40°F ~ +158°F (-40°C ~ +70°C)

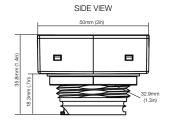
**COMMISSIONING RANGE: 50FT** 

**BLUETOOTH RANGE:** Integral antenna up to 100FT **DETECTION ANGLE:** Vertical 90° x Horizontal 360°

MOUNTING HEIGHT: 8 - 40FT WARRANTY: 5 years IP RATING: IP65

### **DIMENSIONS**







### **COVERAGE PATTERNS**

